- PROACTIVE SUPPLY CHAIN
 - ON-DEMAND CO-SPONSORING
 - - GUARANTEED QUALITY OEM



MPN

JPC

PRODUCT PAGE



AEH-AR9462-LCB



CLICK OR SCAN



@ AIRETOS.com



Request Now

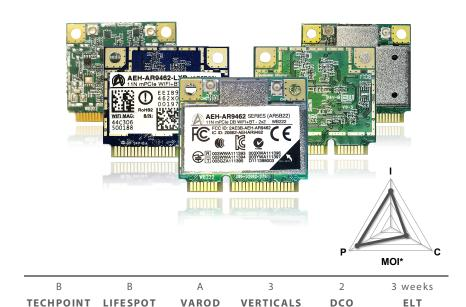


@ OxfordTEC

300Mbps IEEE 802.11abgn two chain, dual band WLAN with **Bluetooth 4.0 Low Energy Combo** and WiFi Direct® & Miracast® - Half Size MiniPCI Express Module

a.k.a. ATHEROS Reference Design WB222 (QCA P/N AR5B22)

DATASHEET



* Page 2 for key legend. Commercial data refresh: February 2018 LEADTIME (std. / in weeks) 11













2015

DEVELOPMENT



2016-2020



2021+



----FORECASTED



30

20

10 0



- SOURCING ADVISORY
 - PROACTIVE SUPPLY CHAIN
 - ON-DEMAND CO-SPONSORING
 - GUARANTEED QUALITY OEM



Revision History

Releases	Date	Notes	Prepared	Approved
Version 1.0	2013/03/12	Standard Version Spec (w/o WoW)	Kuo	R Chang
Version 1.1	2013/4/25	Update TX/RX data	Amos	R Chang
Version 1.2	2013/06/15	Update General Specifications Add Module Photo	Wang	RChang
Version 1.3	2013/11/29	Added WiFi Direct Compliance	Kuo	LTu
Version 1.4	2014/03/10	Updated Standard Packaging. Added example/standard label in description.	Kuo	LTu
Version 1.5	2014/05/30	Aligned PID to Qualcomm-Atheros Added Market Orientation Index	James	LTu
Version 1.6	2014/07/07	Added Chipset Option Updated Bluetooth & Miracast® Compliance	James	LTu
Version 1.7	2015/01/16	Added Temperature Grade Option X Updated Mechanical Drawing	Paul/Chris	LTu
Version 1.8	2015/05/21	Corrected table: Connector Pin-out Definitions Temperature Range definition for Option X	Paul	LTu
Version 1.9	2015/06/19	Spellings and marketing collateral corrections	Chris	LTu
Version 1.10	2017/03/07	Added General DC Characteristics table Updated Chipset naming/ Added chipset variants	Joanna	LTu

- SOURCING ADVISORY
 - PROACTIVE SUPPLY CHAIN
 - ON-DEMAND CO-SPONSORING
 - GUARANTEED QUALITY OEM



* Commercial Key Legend

Indicators that assess the specific product for its position in the technology curve and the supply chain responsiveness it enjoys. They combine an inner-outer view: both from outside factors and from internal corporate and production support.

MOI [Market Orientation Index]

A value calculated from the grading of the factors below. Used as a rule-of-thumb to aid design-in and procurement evaluation. MOI depicts the present product affinity to Innovation (I), Customer Empathy (C) and Price Focus (P).

TECHPOINT

The position of the product within the specific technology-innovation curve for its class. VALUES: Advanced (A), Barring (B), Common (C), Dissolving (D).

LIFESPOT

Estimated lifespan indicator. VALUES: Agonist (A), Bold (B), Current (C), Distressed (D); the earlier the letter the earlier the position in the specific product lifecycle.

VAROD [Variants On-Demand]

An indicator of the depth and difficulties On-Demand product variations can reach and encounter. VALUES: Auxiliary (A), Basic (B), Core (C), Deep (D).

It is an index of the spread of product applications in different vertical markets. **VERTICALS** VALUES: 1 to 4; the more the target markets the higher the number, the less the product specificity to markets.

DCO [Design Cost Orientation]

Commodity index related to the cost point for the product's design conception. VALUES: 1 to 4; the higher the number the more cost aware is the core design.

Adjusted lead-time in weeks. This is a compound value based on the timeframe for ELT [Effective Lead Time] the fulfillment of the 90% of unscheduled orders received accounting also for the industrial lead-time and internal inventory buffering. VALUE: number of ELT weeks

FOR FURTHER INFORMATION, DEVELOPMENT SAMPLES, CUSTOMIZATION AND VOLUME PRICING CONTACT US VIA AIRETOS.COM OR VIA THE VOXMICRO GROUP WHOLESALES - FOR CONTACTS SEE <u>www.VoxMicro.TEL</u>



- SOURCING ADVISORY
 - PROACTIVE SUPPLY CHAIN
 - ON-DEMAND CO-SPONSORING
 - GUARANTEED QUALITY OEM



300MBPS IEEE 802.11ABGN TWO CHAIN, DUAL BAND WLAN WITH BLUETOOTH 4.0 LOW ENERGY	
COMBO AND WIFI DIRECT® & MIRACAST® - HALF SIZE MINIPCI EXPRESS MODULE	1
REVISION HISTORY	2
* COMMERCIAL KEY LEGEND	3
DESCRIPTION	<u>5</u>
TOP FEATURES	<u>5</u>
SPECIFICATIONS	6
RATINGS / CHARACTERISTICS	8
MECHANICAL DRAWING	9
CONNECTOR PIN-OUT DEFINITIONS	10
CONNECTOR PIN ASSIGNMENT	11
BLOCK DIAGRAM	12
ENVIRONMENTAL PERFORMANCE QUALIFICATION	12
STANDARD DOMAIN CODE & IDENTIFICATION	13
PRODUCT LABEL	13
ESD PROCESSES	14
STANDARD PACKAGING, STORAGE & SHIPPING	14
ORDERING INFORMATION	15
NOTICES	16
AIRETOS™ PROFILE	17

- SOURCING ADVISORY

- PROACTIVE SUPPLY CHAIN
 - ON-DEMAND CO-SPONSORING
 - GUARANTEED QUALITY OEM



1. Description

Dual Band 11N + BT4.0: The AEH-AR9462 module is a combo mPCI-E module, with both WLAN IEEE 802.11a/b/g/n and Bluetooth 4.0 SMART READY, including BLE and HS support, on the same single chip.

Compliance: With World level Regulatory Compliance and full compatibility with the latest industry standards like 802.11h regulatory adaptability, Wi-Fi Protected Setup™ via PIN and Push-Button (PBC), Passpoint™ and Voice protocols, the AEH-AR9462 provides a modern all-round solution at an optimal price point. Its Bluetooth system can be enabled and disabled independently, it uses the same antenna and it is fully compliant to BT4.0, 3.0HS & v2.1 that support EDR of 2Mbps and 3Mbps for data and audio communications.

DirectConnect: The AEH-AR9462 is WiFi Direct® & Miracast® Certified enabling easy direct connectivity and wireless display functionality with other compliant devices without the need of a wireless access point.

Less Power - Longer Range: A high level of integration and full implementation of power management functions specified in the AEH-AR9462 minimizes system power requirements. It conserves power with 1x1 downshift, using Dynamic MIMO, Power Save and low platform power with CoolMode. Unlike ordinary wireless networking technologies that are confused by signal reflections, the MIMO implementation in this module actually uses reflections to increase the range and reduce "dead spots" in the wireless coverage area.

2. Top Features



















- Single Combo Wireless + BT 4.0 BLE coexistence Chip, Half Size Mini PCle / USB Module
- Dual Band (DB) 2.4Ghz + 5 Ghz wireless connection up to 300Mbps
- Two antenna connectors for MIMO 2Tx2R (2 Transmit & 2 Receive) technology
- Lowest (best-in-class) power consumption
- Support for DirectConnect / Wi-Fi CERTIFIED Direct® and Miracast®
- Modular World Regulatory Certification (50+ domains)



- SOURCING ADVISORY
 - PROACTIVE SUPPLY CHAIN
 - ON-DEMAND CO-SPONSORING
 - GUARANTEED QUALITY OEM



Specifications

	Chipset	Qualcomm-Ath	eros combo AR9462-BL3A		
SOLUTION DESIGN	Standard	IEEE 802.11 a/b/	/g/n Wi-Fi / Bluetooth v4.0 Standard, V3.0+HS, V2.1+EDR		
DESIGN	Industrial Reference	Qualcomm Athe	eros reference design WB222 (QCA P/N AR5B22)		
ADDEADANCE	Communications Interface		xpress Standard 1.1 host I/O SB with connections mapped to assigned PCIE PINs		
APPEARANCE	Form Factor	Mini PCIE forma Minicard	Mini PCIE format, Half Size (length) of the standard mPCIe dimensions - Minicard		
	Configuration	Two Streams (2	chains), 2x2, 2 Connectors, MIMO		
ANTENNA	Туре	I-PEX / U.FL con WLAN	nectors: CH0 for WLAN and BT co-existence – CH1 for		
	Frequency Band	WLAN: 2.4 GHz ISM Bands 2.412-2.472 GHz, 2.484 GHz 5.15-5.25 GHz (FCC UNII-low band) for US/Canada, Japan and Europe 5.25-5.35 GHz (FCC UNII-middle band) for US/Canada and Europe 5.725 GHz for Europe 5.725-5.825 GHz (FCC UNII-high band) for US/Canada BT: 2402MHz~2483MHz			
WIRELESS PARAMETERS	Data Transfer Rates	WLAN 2.4GHz: WLAN 5GHz: BT:	11n: Up to 300Mbps(dynamic) 11g: Up to 54Mbps(dynamic) 11b: Up to 11Mbps(dynamic) 11n: Up to 300Mbps(dynamic) 11a: Up to 54Mbps(dynamic) 1 Mbps, 2Mbps and Up to 3Mbps EDR)		
	Media Access Control	CSMA/CA with	ACK		
	Channel	5GHz: 36-48 149	4 only for Japan) 9-165 hannel Switch (FTS): 1ms within and 2ms across bands		
	Bandwidth Support	5Mhz, 10Mhz, 2	0Mhz 40Mhz, 80Mhz		
	Channel Spacing	5MHz			



- SOURCING ADVISORY
 - PROACTIVE SUPPLY CHAIN
 - ON-DEMAND CO-SPONSORING
 - GUARANTEED QUALITY OEM



	Spreading / Modulation	WLAN 802.11a/g/n: OFDM 802.11b: CCK(11, 5.5Mbps), DQPSK(2Mbps), BPSK(1Mbps) BT: Header GFSK Payload 2M: 4-DQPSK Payload 3M: 8DPSK		
	RF Output Power	802.11a: Typical 11 dBm at 54M / 15dBm at 6M +- 2dBm 802.11b: Typical 17dBm +/- 2 dBm 802.11g: Typical 15 dBm at 54M / 17dBm at 6M +- 2dBm 802.11n 5G HT20: Typical 9 dBm at MCS7 / 14dBm at MCS0 +/- 2dBm 802.11n 5G HT40: Typical 9 dBm at MCS7 / 14dBm at MCS0 +/- 2dBm 802.11n 2.4G HT20: Typical 14 dBm at MCS7 / 17dBm at MCS0 +/- 2dBm 802.11n 2.4G HT40: Typical 14 dBm at MCS7 / 16dBm at MCS0 +/- 2dBm 802.11n 2.4G HT40: Typical 14 dBm at MCS7 / 16dBm at MCS0 +/- 2dBm		
	RF Receive Sensitivity (Typical)	802.11a: 54M less than 68 dBm 802.11b: 11M less than 78dBm 802.11g: 54M less than 68 dBm 802.11n 2.4G: HT20 MCS7 less than 64 dBm HT40 MCS7 less than 61 dBm 802.11n 5G: HT20 MCS7 less than 64 dBm HT40 MCS7 less than 64 dBm		
	Operating Range	Open Space: ~300 m; Indoor: :~100 m (The transmission speed may vary according to the environment)		
	Wireless Security	WEP 64-bit and 128-bit encryption WPA (Wi-Fi Protected Access) WPA2 (Wi-Fi Protected Access)		
ADVANCED FEATURES		F (Transmission Beamforming), STBC, Superior BT/WIFI Coexistence, LTE alysis, Channel Agility, Locationing, Traffic Classification, Congestion Modes.		
WORKING MODES	Infrastructure, Client, Bridg	structure, Client, Bridge, Ad-hoc, BT Stack Modes		
SAFETY, EMISSION & REGULATORY	·	can reports on request following Atheros WB222 certifications. Almost 50 domain modular navailable, including FCC, CE, IC and TELEC (including optional MKK). Compliant with RoHS		
	IEEE WLAN Network	802.11n, 802.11g, 802.11b, 802.11a, 802.11d, 802.11e, 802.11j and 802.11i		
PROTOCOLS	Other Standards	USB Bluetooth 4.0 : Low Energy (BLE), High Speed (BHS), Enhanced Data Rate (EDR)		
	Industry Standards	Wi-Fi CERTIFIED Direct®, Wi-Fi CERTIFIED Miracast®		



- SOURCING ADVISORY
 - PROACTIVE SUPPLY CHAIN
 - ON-DEMAND CO-SPONSORING
 - GUARANTEED QUALITY OEM



HOST SYSTEM REQUIREMENTS	Operating System	WLAN: Windows (32 & 64 bits) XP/Vista/7/8, OSX, Linux, Chrome OS (Android) Bluetooth: Any upper layer Bluetooth stack. GNU/Linux BlueZ as the basis for its Bluetooth host stack.		
	Operating Temperature	-0° ~ +80° Celsius		
ENVIRONMENT	Storage Temperature	-40 ° ~ +85 ° Celsius		
	Operating Humidity	10%~90% non-condensing		
	Storage Humidity	5%~90% non-condensing		
	I/O Voltage	3.3V +/-10%		
ELECTRICAL	Power Consumption	WLAN: Transmit Packet Test HT 40*: 269.11 mA Receiver Packet Test HT 40*: 149.94 mA * Measurements with BT disabled, on DC battery power, Win7 x64 system.		
		BT: Transmit Packet: 41.5 mA Receiver Packet: 30.0 mA		
MECHANICAL	Dimensions	29.85mm x 26.65mm x 3.15mm (with shielding)		
MECHANICAL	Weight	3.1 g		
	Packing style	ESD Sleeves in Carton Box Package (optional: open plastic tray modality)		
PACKAGING	Package Contents	AEH-AR9462-LCB IEEE 802.11 a/b/g/n mPCI-E module		

4. **Ratings / Characteristics**

4-1. Absolute Maximum Ratings

Symbol	Parameter	Max. Rating	Unit
V _{dd33}	Maximum I/O supply voltage	3.63	V
RFin	Maximum RF input (reference to 50 Ω)	+10	dBm
T _{store}	Storage temperature	-40~+90	°C

4-2. Recommended Operating Conditions

Symbol	Parameter	Rating	Unit
V_{dd33}	I/O voltage	2.97~3.63	V

4-3. General DC Electrical Characteristics



- SOURCING ADVISORY
 - PROACTIVE SUPPLY CHAIN
 - ON-DEMAND CO-SPONSORING
 - GUARANTEED QUALITY OEM

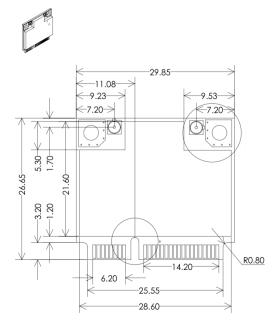


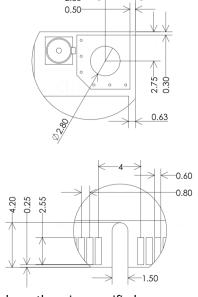
Symbol	Parameter	Min. Rating	Max. Rating	Unit
V _{IH}	High Level Input Voltage	1.9	3.6	V
V_{IL}	Low Level Input Voltage	-	0.75	V
V_{CH}	High Level Output Voltage	2.4	2.8	V
V_{CL}	Low Level Output Voltage	0	0.1	V

4-4. GPIO Interface Characteristics

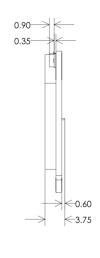
Signal Name (To chip GPIO PIN)	Mini PCI-E PIN	Туре	Driver	PU/DP Resistance
WLAN_LED	44	0	24 mA (Max)	None-PU
WLAN_DISABLE	20	I	_	100 ΚΩ PU

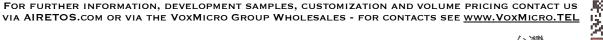
5. Mechanical Drawing





2.83







^{*} Measures in millimeters (mm). Tolerance below 0.15mm unless otherwise specified.

- SOURCING ADVISORY
 - PROACTIVE SUPPLY CHAIN
 - ON-DEMAND CO-SPONSORING
 - - GUARANTEED QUALITY OEM

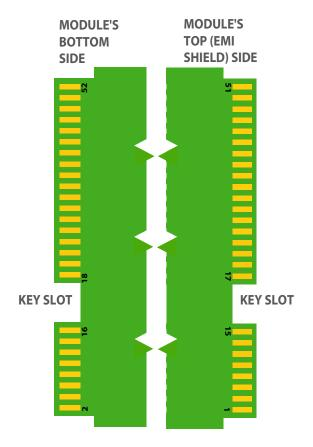


6. **Connector Pin-out Definitions**

Pin#	Definition	Basic Description	Type
1	WAKE_L	No connect. Should be left open.	NC
2	3.3V	3.3V power supply	Power
4	GND	Ground	GND
5	BT_DISABLE	BT disable control. Low disable BT. Module P.U	Input
7	CLKREQ_L	Reference clock request.	Output
9	GND	Ground	GND
11	REFCLK-	Differential reference clock	Input
13	REFCLK+	Differential reference clock	Input
15	GND	Ground	GND
18	GND	Ground	GND
20	W_DISABLE L	WLAN disable control. Low disable WLAN. Module P.U	Input
21	GND	Ground	GND
22	PERST_L	PCI express fundamental reset	Input
23 ^{IODULE'S}	PERn0	Diff tial receive™RXES	Input
23 ODULE'S BOTTOM SID	PERp0	Diff tial receive RX+	Input
26	GND	Gro	GND
27 _{KEY SLOT}	GND =	Gro I KEY SLOT	GND
29	GND	Gro	GND
31	PETp0	Differential transmit TX+	Output
33	PETn0	Differential transmit TX-	Output
34 52	GND	Ground RESERVED 51	GND
35 48	GND	Ground RESERVED 49 RESERVED 47	GND
36 4	USBAN D-	USB Differential signal	I/O
38 42	USB D+	USB Differeก็มีสโรเตล็ลไ	I/O
40 38	GND	Ground RESERVED 37	GND
43 34 32	GND	Ground PETNO 33	GND
30	RESERVED RESERVED	Active low signal. The	
26	LESTOED WLAN	signal is used to provide	
44 22 20 18	PERST_L LW_DISABLE_L GND	WLAN status indicators via LED. RESERVED 17	Output
		Active low signal. The	
46 14 12 10 8	LETTE WPAN RESERVED RESERVED RESERVED	signal is used to provide BT status indicators:via LED. custol. 7	Output
50 4	GND	Ground BT_DISABLE 5 RESERVED 3	GND
52 ²	3.3V	3.3V power supply 1	Power

Interface type	Bus Signaling	Standard
PCIe (for WLAN and GPIO)	PCle	PCI-SIG v1.1
USB (for Bluetooth)	USB	USB 2.0

^{*}Physical Layer Form Factor follows standard PCIe definitions. See graphic representation bellow.



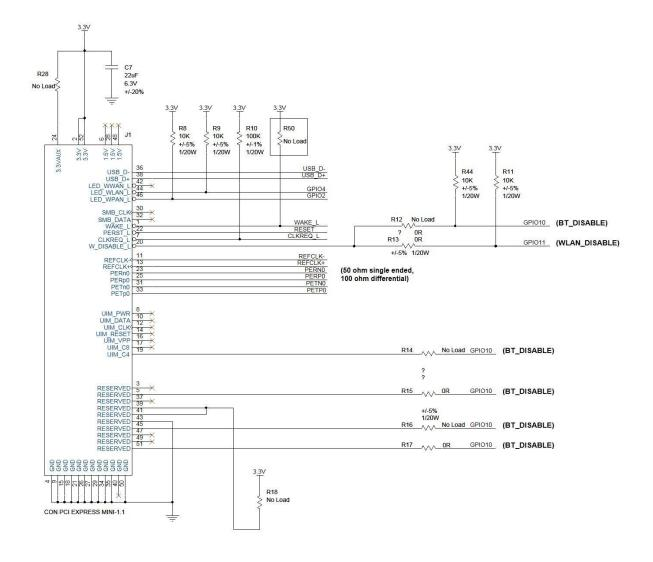
^{*}Pin/Contact Numbers not appearing in the above table are either reserved or unused.



- SOURCING ADVISORY
 - PROACTIVE SUPPLY CHAIN
 - ON-DEMAND CO-SPONSORING
 - GUARANTEED QUALITY OEM



7. Connector Pin Assignment

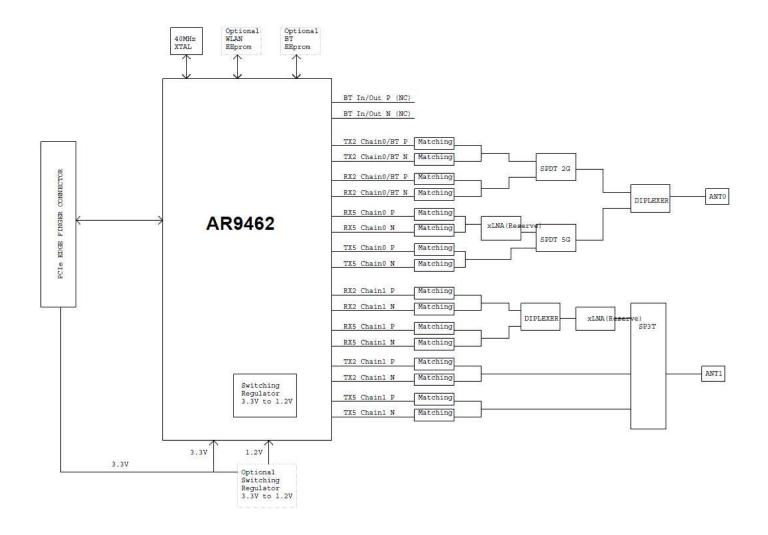




- SOURCING ADVISORY
 - PROACTIVE SUPPLY CHAIN
 - ON-DEMAND CO-SPONSORING
 - GUARANTEED QUALITY OEM



8. Block Diagram



9. Environmental Performance Qualification

Throughput test at controlled thermal conditions with 70dB attenuation: TBC



- SOURCING ADVISORY

- PROACTIVE SUPPLY CHAIN

- ON-DEMAND CO-SPONSORING

- GUARANTEED QUALITY OEM



10. Standard Domain Code & Identification

The Regulatory Domain pre-programmed as standard is 0x6C [wide open world mode].

Other regulatory domain codes can be pre-programmed on-request at production batch level.

Implemented as standard are identifiers following Qualcomm Atheros WB222 (p/n AR5B22) reference design:

	Vendor ID (VID)	Subsystem Vendor ID (SVID)	Device ID (DID)	Subsystem ID (SSID)
STANDARD WLAN	0x168C	0x168C	0x0034	0x3117
STANDARD BT	0x3004		0x0CF3	

11. Product Label

10-1. Front (Shield) Side Regulatory Label

Standard label is shown here. It pull-opens to reveal full content and it does include the required marking for the following regulatory areas: FCC (USA), ETSI (Europe), KCC (South Korea), TELEC (Japan), NCC (Taiwan), Industry Canada, China MIIT, ETA (India), TRA (UAE), ANATEL (Brazil), CNC (Argentina), RCPATAR (Mexico), ICASA (South Africa), C-TICK (Australia & New Zealand), SDPPI (Indonesia), NTC (Philippines), GOST-R (Russia), TKC (Ukraine), PTA (Pakistan), NTRA (Egypt), MOC 51-31312 (Israel).



10-2. Back (Flat) Side Labels

Standard label is shown here. It includes the required marking for the following regulatory areas: EU Safety & Environmental. Serial Numbers label (human legible and







- SOURCING ADVISORY
 - PROACTIVE SUPPLY CHAIN
 - ON-DEMAND CO-SPONSORING
 - GUARANTEED QUALITY OEM



barcode) plus Variant Number.

Bluetooth MAC NIC ID label (human legible and barcode).

Wireless LAN NIC MAC ID label (human legible and barcode).

10-3. On-Demand Labeling

Labels can be tailored to report customer's part number and regulatory compliance following Qualcomm Atheros WB222 (p/n AR5B22) reference design certifications for any of the countries and domains required.

The full regulatory domain country list is available on request.

Regulatory documentation is available on request.

12. **ESD Processes**

See Notices appended.

13. **Standard Packaging, Storage & Shipping**

ESD Sleeve, Inner Box & Outer Carton level standard packing schematic *:



	Module in ESD Sleeve	Inner Box Kit (K)	Master Carton (M)
CONTENT (UNITS)	1	60	960
INVENTORY SKU	AEH-AR9462-LCB	AEH-AR9462-LCB-K	AEH-AR9462-LCB-M
OUTER DIMENSIONS	70 x 60 x 3.5 mm	204 x 165 x 65 mm	430 x 350 x 285 mm

FOR FURTHER INFORMATION, DEVELOPMENT SAMPLES, CUSTOMIZATION AND VOLUME PRICING CONTACT US VIA AIRETOS.COM OR VIA THE VOXMICRO GROUP WHOLESALES - FOR CONTACTS SEE <u>www.VoxMicro.TEI</u>



- SOURCING ADVISORY
 - PROACTIVE SUPPLY CHAIN
 - ON-DEMAND CO-SPONSORING
 - GUARANTEED QUALITY OEM



GROSS WEIGHT	3.2 gr	350 gr	6000 gr
PICK & PACK METHOD	Padded envelope or carton box depending on quantity. Padded & separated.	In outer carton packaging.	As-is.
PACKAGING COMPLIANCE **	ANSI/ESD S20.20, IEC 61340-5-1, RoHS2	RoHS2	RoHS2
HTS CODE (HS)	8517.62	8517.62	8517.62
NAFTA / ECCN	On request	On request	On request

^{*} Packaging modality and artwork can be designed as per customer's requirements.

The AEH-AR9462 constitutes a sensitive electronic device and caution is required when handling it. ESD handling, shipment and storage notices apply:



DO NOT OPEN OR HANDLE EXCEPT AT A STATIC-FREE WORKSTATION



DO NOT SHIP OR STORE NEAR STRONG ELECTROSTATIC, ELECTROMAGNETIC OR RADIOACTIVE FIELDS

14. Ordering Information

Public variants, their differential characteristics and ordering information:

Ordering P/N	Variant IDs	Description
		- Standard product layout
		- Standard packaging
AEH-AR9462-LCB	B / 01	- With Wake on Wireless LAN (WoW) and Wake on
		Bluetooth (WoBT) offloading; using chipset AR9462-
		BL3A

^{**} The Packaging modality and the selection of its materials is made with environmental responsibility and commitment to resource preservation. Please reuse and recycle where possible.

- SOURCING ADVISORY
 - PROACTIVE SUPPLY CHAIN
 - ON-DEMAND CO-SPONSORING



- GUARANTEED QUALITY OEM

NOTICES

STORAGE: The product shall be stored without opening the packing according to storage environmental conditions noted within this datasheet. - The product shall be stored in non corrosive gas (Cl2, NH3, SO2, Nox, etc.). - Any excess mechanical shock including, but not limited to, sticking the packing materials by sharp object and dropping the product, shall not be applied in order not to damage the packing materials.

SHELVE LIFE: Product left more than two years after reception needs to be confirmed to its specifications before use.

HANDLING: Be careful in handling or transporting products because excessive stress or mechanical shock may break products. - Handle with care if products may have cracks or damages on their terminals, the characteristics of products may change. Do not touch products with bear hands as such may result in electrostatic damage. - Since the application of static electricity or overvoltage may cause defect in the product or deterioration of its reliability, caution must be taken against exposure to any static electricity generated by electrified items such as workbenches, soldering irons, tools, carrying containers, etc.

LAND PATTERN & DIMENSIONS: All the ground terminals should be connected to the ground patterns. Furthermore, the ground pattern should be provided between IN and OUT terminals. Please refer to the specifications for the standard land dimensions.

MECCHANICAL PLACEMENT: When mounting products connected to other components, products may be stressed and broken by uneven forces. To prevent products from damages, be sure to follow the specifications for the tools and interfaces being used.

CLEANING: Since this Product is Moisture Sensitive, any cleaning is not permitted.

OPERATIONAL EVNIRONMENTAL CONDITIONS: Products are designed to work for electronic products under normal environmental conditions (ambient temperature, humidity and pressure). If products are used under the following circumstances, it may damage products and leakage of electricity and abnormal temperature may occur:

- In an atmosphere containing corrosive gasses (CI2, NH3, SOx, NOx) or combustible and volatile gases - Dusty place - Direct sunlight place -Water splashing place - Humid place where water condenses - Freezing place - etc.

If there are possibilities for products to be used under the preceding clause, consult with AIRETOS before actual use. As it might be a cause of degradation or destruction to apply static electricity to products, do not apply static electricity or excessive voltage while assembling and measuring.

INPUT POWER CAPACITY: Products shall be used in the input power capacity as specified in this specification. Discuss with AIRETOS beforehand, in need that the components are used beyond such input power capacity range.

LIMITATION OF APPLICATIONS: The product is designed and manufactured for consumer application only and is not available for any application listed below which requires especially high reliability for the prevention of such defect as may directly cause damage to the third party's life, body or property.

- Aircraft equipment - Aerospace equipment - Undersea equipment - Power plant control equipment - Medical equipment - Transportation equipment (vehicles, trains, ships, etc.) - Traffic signal equipment - Disaster prevention / crime prevention equipment - Data-processing equipment - Application of similar complexity and/ or reliability requirements to the applications listed in the above.

In case the product is to be used in equipment or electric circuit that requires high safety or reliability function or performances, sufficient reliability evaluation check for safety shall be performed before commercial shipment and moreover, due consideration to install a protective circuit is strongly recommended at customer's design stage. Please provide and appropriate fail-safe function on your product to prevent any damages that may be caused by the abnormal function or the failure of our product.

QUALITY CONTROL: Testing and other quality control techniques are used to the extent AIRETOS deems necessary. Unless mandated by government requirements, AIRETOS does not necessarily test all parameters of each product.

LIFECYCLE: Please note that we may discontinue the manufacture of products, due to reasons such as end of supply of materials and/or components from our suppliers.

CONFORMITY: Please make sure that your product has been evaluated and confirmed against your specifications when our product is mounted to your product. Please conduct validation and verification of the products in actual condition of mounting and operating environment before commercial shipment of the equipment. All the items and parameters in this product specification have been prescribed on the premise that our product is used for the purpose, under the condition and in the environment agreed upon between you and us. You are requested not to use our product deviating from such agreement. We consider it not appropriate to include other terms and conditions for transaction warranty in product specifications, drawings or other technical documents. Therefore, even if your original part of this product specification includes such terms and conditions as warranty clause, product liability clause, or intellectual property infringement liability clause, we are not able to accept such terms and conditions in this product specification unless they are based on the governmental regulation or what we have agreed otherwise in a separate contact. We would like to suggest that you propose to discuss them under negotiation of contract.

DISCLAIMER: Please note that the only warranty that AIRETOS (DBA part of the VoxMicro LTD Group) provides regarding the products is its conformance to the specifications provided herein. Accordingly, AIRETOS shall not be responsible for any defects in products or equipment incorporating such products, which are caused under the conditions other than those specified in this specification.

AIRETOS HEREBY DISCLAIMS ALL OTHER WARRANTIES REGARDING THE PRODUCTS, EXPRESS OR IMPLIED, INCLUDING WITHOUT LIMITATION ANY WARRANTY OF FITNESS FOR A PARTICULAR PURPOSE, THAT THEY ARE DEFECT-FREE, OR AGAINST INFRINGEMENT OF INTELLECTUAL PROPERTY RIGHTS. YOU AGREE TO INDEMNIFY AND DEFEND AIRETOS AND ITS AFFILIATES AGAINST ALL CLAIMS, DAMAGES, COSTS, AND EXPENSES THAT MAY BE INCURRED, INCLUDING WITHOUT LIMITATION, ATTORNEY FEES AND COSTS, DUE TO THE USE OF PRODUCTS.

AIRETOS's liability under this warranty shall be limited to products that are returned during the warranty period to the address designated by AIRETOS and that are determined by AIRETOS not to conform to such warranty. If AIRETOS elects to repair or replace such products, AIRETOS shall have reasonable time to repair such products or provide replacements. Repaired products shall be warranted for the remainder of the original warranty period. Replaced products shall be warranted for a new full warranty period.

For avoidance of doubt, AIRETOS shall not be liable for any defects that are caused by neglect, misuse or mistreatment by an entity other than AIRETOS including improper installation or testing, or for any products that have been altered or modified in any way by an entity other than AIRETOS. Moreover, AIRETOS shall not be liable for any defects that result from your or third party's design, specifications or instructions for such products.

- SOURCING ADVISORY
 - PROACTIVE SUPPLY CHAIN
 - ON-DEMAND CO-SPONSORING
 - GUARANTEED QUALITY OEM



AIRETOS™ PROFILE

5 Locations - 80% Direct Market Coverage - Affiliate Support



Quality Functions at all Stages





World Distribution & Samples via OxfordTEC®



FOR FURTHER INFORMATION, DEVELOPMENT SAMPLES, CUSTOMIZATION AND VOLUME PRICING CONTACT US VIA AIRETOS.COM OR VIA THE VOXMICRO GROUP WHOLESALES - FOR CONTACTS SEE www.voxmicro.tel

