

# **FEATURES**

- Fully Encapsulated Plastic Case for PCB, Chassis and DIN-Rail Mounting Version
- Universal Input 85-264VAC
- Protection Class II as per IEC/EN 60536
- ► I/O Isolation 3000VAC with Reinforced Insulation
- ► Operating Ambient Temp. Range -10°C to +70°C
- Overload/Voltage and Short Circuit Protection
- ▶ EMI Emission EN 55011/32 Class B & FCC Level B Approved
- **EMC Immunity EN 61000-4-2,3,4,5,6,8,11 Approved**
- UL508 Safety Approval (Option) Specifically for Industrial Application
- UL/cUL/IEC/EN 60950-1 Safety Approval & CE Marking



# **PRODUCT OVERVIEW**

The MINMAX AZF-60 series is a new range of fully encapsulated AC-DC power supply modules. The product features EMI emission EN 55011/32 class B approved and EMS compliance to EN 61000-4 standard. Universal input voltage 85-264VAC and International safety approvals qualifies these power modules for applications in products with worldwide markets. For industrial applications, the models for chassis mounting can also be supplied as option with UL508 approval.

The AZF-60 series provide a cost effective solution for many space critical applications in commercial and industrial electronic equipment.

	Output	Output Current	Input Current		Max. capacitive	Efficiency
Model Number	Voltage		115VA0	C, 60Hz	Load	(typ.)
PCB Mounting		Max.	@Max. Load	@No Load	-	@Max. Load
	VDC	mA	mA(typ.)	mA(typ.)	μF	%
AZF-60S051	5.1	10,000	936	50	8000	79
AZF-60S12	12	5000	1060	50	3900	82
AZF-60S15	15	4000	1047	50	3300	83
AZF-60S24	24	2500	1035	50	1500	84
AZF-60S36	36	1666	1035	50	1000	84
AZF-60S48	48	1250	1035	50	680	84

Input Specifications							
Parameter	Conditi	Conditions / Model			Max.	Unit	
Input Voltage Range					264	VAC	
Input Frequency Range	All	Models	47		63	Hz	
Input Voltage Range					370	VDC	
lamah Current	115VAC				30	A	
Inrush Current	230VAC	230VAC Cold Start at 25°C			50	A	



# **AZF-60 SERIES**

AC-DC Power Module 60W

#### Output Specifications

output opcomoutono			1			
Parameter	Cond	Min.	Тур.	Max.	Unit	
Output Voltage Accuracy				±1.0	±2.0	%
Line Regulation	Vin=Min. to	o Max. @Full Load		±0.2	±1.0	%
Load Regulation	lo=1	0% to 100%		±0.5	±1.0	%
Ripple & Noise	0-20 MHz Bandwidth	5.1VDC Output Model		2.0	3.0	%V <sub>PP</sub> of Vo
Ripple & Noise	0-20 IVIHZ Bandwidth	Other Output Models		1.0	1.3	%V <sub>PP</sub> of Vo
Minimum Load				10		%Inom.
Over Voltage Protection	Zener	r diode clamp		120		% of Vo
Transient Response Deviation	(lout=10)	0% to lout=50%)		±3	±6	%
Temperature Coefficient				±0.02		%/°C
Overshoot					5	% Vout
Quart and Protostica	Foldback, auto-recovery		405			0/ 10 0.00
Over Load Protection	(long term overload c	105			%Inom.	
Short Circuit Protection		matic Recove	ry			

## **General Specifications**

Parameter	Conditions	Min.	Тур.	Max.	Unit		
I/O Isolation Voltage	Input to Output, 60 Seconds	3000			VACrms		
I/O Isolation Resistance	500 VDC	100			MΩ		
Switching Frequency			100		KHz		
Hold-up Time			20		ms		
MTBF (calculated)	MIL-HDBK-217F@25°C, Ground Benign		125,000		Hours		
Protection Class II	According IEC	/EN 60536					
Cofety Annouale	UL/cUL 60950-1 recognition (UL certificate), IEC/EN 60950-1 (CB-report)						
Safety Approvals	UL/cUL 508 listed certificate						

### **Environmental Specifications**

Parameter	Conditions		Min.	Тур.	Max.	Unit
Operating Ambient Temperature Range	Natural (	Convection	-10		+70	°C
Power Derating (5.1Vout)	+40°C to +70°C	5.1V Output Model		2.25		W/°C
Power Derating	+50°C to +70°C Other Output Models			2.25		W/°C
Storage Temperature Range		·	-40		+85	°C
Thermal Shutdown	Shutdown, Internal IC		142		°C	
	Automatic Recovery, Inter		67		°C	
Humidity (non condensing)					95	% rel. H
Cooling	Natural Convection					
Lead Temperature (1.5mm from case for 10Sec.)					260	°C

### **EMC Specifications**

Parameter		Standards & Level	Performance			
EMI	Conduction and Radiation EN	55011, EN 55032, EN 61000-6-4, EN 61000-6-3, FCC part 15, part 18	Class B			
	EN 55024, EN 61000-6-2, EN 61000-6-1					
	ESD	EN 61000-4-2 Air ± 8kV, Contact ± 4kV	В			
	Radiated immunity	EN 61000-4-3 10V/m	А			
	Fast transient	EN 61000-4-4 ±2kV				
EMS	Surge	EN 61000-4-5 ±1kV	В			
	Conducted immunity	EN 61000-4-6 10Vrms	В			
	PFMF	EN 61000-4-8 30A/m	А			
	Dips	EN 61000-4-11 30% 10ms	В			
	Interruptions	EN 61000-4-11 >95% 5000ms	С			

#### Notes

- 1 All specifications typical at Ta=+25°C, resistive load, 115VAC, 60Hz input voltage and after warm-up time rated output current unless otherwise noted.
- 2 These power modules require a minimum output loading to maintain specified regulation, operation under no-load conditions will not damage the power supplies however they may not meet all listed specifications.
- 3 Other input and output voltage may be available, please contact factory.
- 4 That "natural convection" is about 20LFM but is not equal to still air (0 LFM).
- 5 Specifications are subject to change without notice

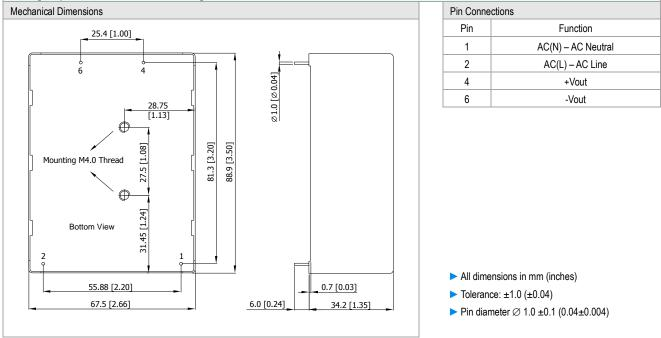
E-mail:sales@minmax.com.tw Tel:886-6-2923150



# **AZF-60 SERIES**

AC-DC Power Module 60W

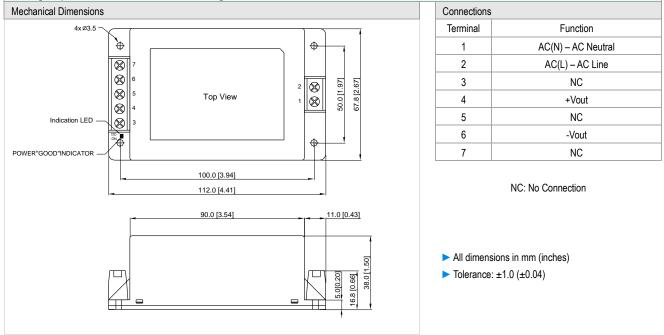
#### Package Specifications PCB Mounting



## **Physical Characteristics**

Case Size	: 88.9x67.5x34.2mm (3.50x2.66x1.35 inches)	
Case Material	: Plastic resin (flammability to UL 94V-0 rated)	
Pin Material	: Copper Alloy with Gold Plate Over Nickel Subplate	
Weight	: 345g	

#### Package Specifications Chassis Mounting (order code suffix C)



#### **Physical Characteristics**

Case Size	:	112.0x67.8x38.0mm (4.41x2.67x1.50 inches)
Case Material	:	Plastic resin (flammability to UL 94V-0 rated)
Weight	:	332g

E-mail:sales@minmax.com.tw Tel:886-6-2923150

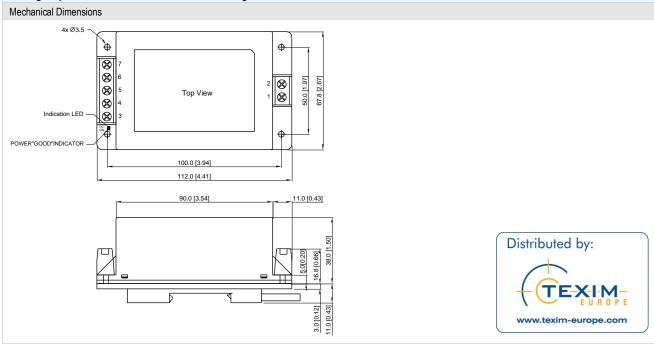
www.minmax.com.tw



# **AZF-60 SERIES**

AC-DC Power Module 60W

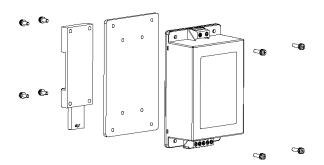
# Package Specifications with DIN Rail Mounting Bracket

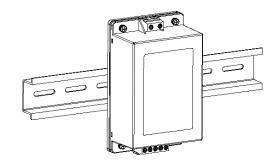


## **Physical Characteristics**

Case Size	:	112.0x67.8x38.0mm (4.41x2.67x1.50 inches)
Case Material	:	Plastic resin (flammability to UL 94V-0 rated)
Weight	:	386g

#### DIN-Rail Mounting Bracket (Order Code for Kit : AC-DIN-02)





Order Code Table									
PCB Mounting	Chassis Mounting	PCB Mounting	Chassis Mounting	With DIN Rail Mo	ounting by two	Chassis Mounting wit	h UL508 & DIN		
		With UL508	With UL508	Order Code Rail M			o Order Code		
AZF-60S051	AZF-60S051C	AZF-60S051ICE	AZF-60S051CICE	AZF-60S051C	AC-DIN-02	AZF-60S051CICE	AC-DIN-02		
AZF-60S12	AZF-60S12C	AZF-60S12ICE	AZF-60S12CICE	AZF-60S12C	AC-DIN-02	AZF-60S12CICE	AC-DIN-02		
AZF-60S15	AZF-60S15C	AZF-60S15ICE	AZF-60S15CICE	AZF-60S15C	AC-DIN-02	AZF-60S15CICE	AC-DIN-02		
AZF-60S24	AZF-60S24C	AZF-60S24ICE	AZF-60S24CICE	AZF-60S24C	AC-DIN-02	AZF-60S24CICE	AC-DIN-02		
AZF-60S36	AZF-60S36C	AZF-60S36ICE	AZF-60S36CICE	AZF-60S36C	AC-DIN-02	AZF-60S36CICE	AC-DIN-02		
AZF-60S48	AZF-60S48C	AZF-60S48ICE	AZF-60S48CICE	AZF-60S48C	AC-DIN-02	AZF-60S48CICE	AC-DIN-02		

# Minmax Technology Co., Ltd.



# **Contact details**

The Netherlands	Belgium	UK & Ireland
Elektrostraat 17 NL-7483 PG Haaksbergen	Zuiderlaan 14 bus 10 B-1731 Zellik	St. Mary's House, Church Lane Carlton Le Moorland Lincoln LN5 9HS
T: +31 (0)53 573 33 33 F: +31 (0)53 573 33 30 E: nl@texim-europe.com	T: +32 (0)2 462 01 00 F: +32 (0)2 462 01 25 E: belgium@texim-europe.com	T: +44 (0)1522 789 555 F: +44 (0)845 299 22 26 E: uk@texim-europe.com
Germany North	Germany South	Austria
Bahnhofstrasse 92 D-25451 Quickborn	Martin-Kollar-Strasse 9 D-81829 München	Warwitzstrasse 9 A-5020 Salzburg
T: +49 (0)4106 627 07-0 F: +49 (0)4106 627 07-20 E: germany@texim-europe.com	T: +49 (0)89 436 086-0 F: +49 (0)89 436 086-19 E: germany@texim-europe.com	T: +43 (0)662 216 026 F: +43 (0)662 216 026-66 E: austria@texim-europe.com
Nordic region	Italy	General information
Sdr. Jagtvej 12 DK-2970 Hørsholm	Via Matteotti 43 IT-20864 Agrate Brianza (MB)	info@texim-europe.com
T: +45 88 20 26 30 F: +45 88 20 26 39 E: nordic@texim-europe.com	T: +39 (0)39 971 3293 F: +39 (0)39 971 3293 E: italy@texim-europe.com	www.texim-europe.com





