

Wireless Charging Transmitter Module

Scope

- The purpose of the document is to specify the functional requirement of a WPC1.2.3 Qi Medium Power Tx Module. (WPC1.2.3 is compatible with WPC1.1).
- The Wireless Power supply's Tx Module should meet the ROHS requirement.

Applications

- Wireless charging pad
- Power bank
- Home appliances, Furniture
- Computer peripheral devices
- Car holder, GPS navigation



Product Characteristic

QPT-0029 is a WPC1.2.3 Qi Medium Power (5W) wireless charging platform: Its transmission efficiency is up to 76% and can provide up to 5W transmission capacity. It enables powering or charging for any WPC-Qi certified products. With fast charging function for Samsung® and iPhone® mobile phone. It adopts intelligent identification system while its transmitter and receiver unit adopts UART (Universal asynchronous receiver/ transmitter) encrypted transmission control signal which is stipulated by WPC1.2.3. The console will process the corresponding power adjustment based on the encoding of the receiving unit.

Multiple LED indication scheme available for options						
		Operational States				
LED	Power On	Standby	Charger	Charge Complete	Fault	Dynamic Power Limiting
LED1, Red	0.5 S	Off	Off	Off	On	Blink slow
LED2, Blue	0.5 S	Off	On	On	Off	Off
Standard no	Standard no LED light, LED1 & LED2 for customer to choose, or design customer LED color.					

Input Characteristics

Input Voltage & Frequency

Item	Minimum	Normal	Maximum
Input Voltage	4.75VDC	5.2VDC	5.6VDC

TX Input Voltage	RX Module			
1 x iliput voltage	Low Power	Fast Charging	Medium Power	
5.0VDC	V			

Input Current

1.5A Max. @ 5.0VDC Full load

Inrush Current (cold)

1.6A Max. @ 5.0VDC Full load & ambient temperature @25°C

Energy Consumption

At 4.75VDC or 5.6VDC, energy consumption ≤ 0.625W.



Wireless Charging Transmitter Module

Output Characteristics (Rx Module)

Static Output Characteristics (Vo & R+N)

Output Power	Rated Load		Poak Load	Output Range	R + N
Output Power	Min. Load	Max. Load	Peak Loau	Output Kange	N T IN
5W	0.10A	1.0A	1.0A	5V ± 5%	\leq 100m Vp-p

Note

Ripple & Noise: Measurement is done by 20MHz bandwidth oscilloscope and the output end paralleled a 0.1uF ceramic capacitor and a 47uF electrolysis capacitor.

Line & Load Regulation

Output Power	Load Condition		Line Regulation	Load Degulation	
Output Fower	Min. Load	Max. Load	Line Regulation	Load Regulation	
5W	0.10A	1.0A	± 5%	± 5%	

Protection Requirement

Short Circuit Protection

When the output is short circuit to ground, the input power should decrease, the power supply remains undamaged and automatically recover when fault condition is removed.

Over Current Protection (OCP)

OCP Point Limited: 120%~130% auto restart.

The output will be blocked when output is over-current, and should automatically recover when fault condition is removed.

Reliability Requirements

Reliability Test

	-
Test Items	Test Conditions
Storage at high temperature test	+60°C, 16hours
Storage at low temperature test	-20°C, 16hours
Operating at high temperature test	+40°C, 8hours
Operating at low temperature test	-20°C, 8hours
High/Low temperature cycle test	+45°C (2Hrs) → -20°C (2Hrs) → +45°C (2Hrs) → -20°C (2Hrs) continually work 24hours

Burn-in

2hours at 35°C (±5°C), nominal input voltage, nominal load.

Vibration Test

(1) Amplitude: 2 mm (3) Direction: X, Y (2) Frequency: 12.4 Hz (4) Time: 30 minutes/pc

Dropping Test

(1) Test height: Determined by weight

(2) Drop times: 10 times (one triangle, three edge, six surface)

(3) Drop platform: 1~2cm thickness solid wood



Wireless Charging Transmitter Module

Equal to or greater than		But less than		Free fall	
lb	Kg	lb	Kg	In	mm
0	0	21	10	30	760
21	10	41	19	24	610
41	19	61	28	18	460
61	28	100	45	12	310
100	45	150	68	8	200

Environment Requirement

- Operating Temperature and Relative Humidity
 0°C to +40°C, 20%RH to 80%RH @ altitude should be below 10000 feet.
- Storage Temperature and Relative Humidity
 -20°C to +60°C, 10%RH to 90%RH (non-condensing) @ altitude should be below 30000 feet.


Execution Standards (Compatible with these specifications)

EMC Standards

EN55022	EN55024

• WPC1.2.3 Qi Standards

Photo of Product

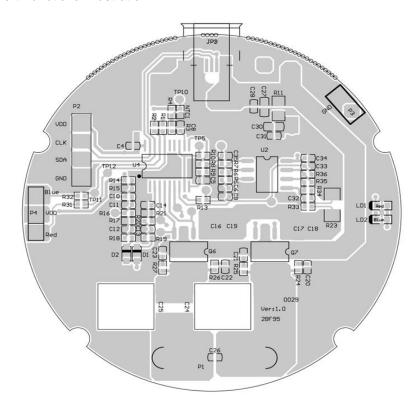




Wireless Charging Transmitter Module

Module

- Product Design Proposal
 - According to the standardization of Qi, please note below 3 points:
 - (1) The distance between Tx Coil with PCB and other metal components is Min. 4.5mm.
 - (2) The distance between the surface of Tx coil and the surface of product (Working Face) is $2.0_{-0.5}^{+0.25}$ mm, which means the thickness of the working face plastic is not more than 2.25mm.
 - (3) The surface distance between Tx Coil and Rx Coil is 3.0~4.5mm.
- PCBA Port Functional Illustration



РСВА: Ф 50 * 1.0 (±0.2) mm

Port	P3-1	P3-2	VDD	RED	BLUE
Function	NTC	GND	LED VCC	Red LED-	Blue LED-
Port	GND	D+/D-	Vin	CL1-1	CL1-2
Function	DC5V GND		DC5V VDD	Тх	Coil

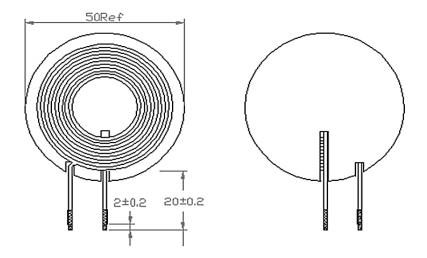
Rev. 1.02 Page 4 www.qstproducts.com



Wireless Charging Transmitter Module

Fuel The Digital World

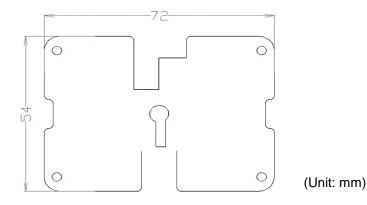
• Tx Coil Spec : Coil + Shielding, Φ 50 * 0.95 mm (Max.)



Electrical specification @25°C

Parameters	Unit	Limit
Inductance, LS @100kHz, 1.0V, 0.08mm*105 ~12Turns	uH	3.8 ± 10%
Q		
DCR	mΩ	

Aluminum Heat Sink Gauge Spec



Others

• Weight: 24.3 ± 2 g

Major Test Equipment

- (1) DC Supply
- (2) Rx_Module
- (3) Electronic Load
- (4) DPO3014 Digital Phosphor Oscilloscope
- (5) Logical Analyzer
- (6) Q110 Qi BST (Base Station Tester)



Contact details

The Netherlands



Elektrostraat 17 NL-7483 PG Haaksbergen

T: +31 (0)53 573 33 33 F: +31 (0)53 573 33 30 E: nl@texim-europe.com

Belgium



Zuiderlaan 14 bus 10 B-1731 Zellik

+32 (0)2 462 01 00 F: +32 (0)2 462 01 25

E: belgium@texim-europe.com

UK & Ireland







St. Mary's House, Church Lane Carlton Le Moorland Lincoln LN5 9HS

+44 (0)1522 789 555 +44 (0)845 299 22 26 E: uk@texim-europe.com

Germany North



Bahnhofstrasse 92 D-25451 Quickborn

T: +49 (0)4106 627 07-0 F: +49 (0)4106 627 07-20 E: germany@texim-europe.com

Germany South



Martin-Kollar-Strasse 9 D-81829 München

T: +49 (0)89 436 086-0 F: +49 (0)89 436 086-19

E: germany@texim-europe.com

Austria



Warwitzstrasse 9 A-5020 Salzburg

T: +43 (0)662 216 026 +43 (0)662 216 026-66 austria@texim-europe.com

Nordic region



Sdr. Jagtvej 12 DK-2970 Hørsholm

T: +45 88 20 26 30 F: +45 88 20 26 39

E: nordic@texim-europe.com

General information



info@texim-europe.com www.texim-europe.com









