# MULTI-PORT SERIAL FOR MINI PCI EXPRESS HARDWARE MANUAL

**MODELS** 

MPCIE-COM-4SM, MPCIE-COM-4S, MPCIE-COM232-4 MPCIE-COM-2SM, MPCIE-COM-2S, MPCIE-COM232-2



Distributed by:



www.texim-europe.com

#### **CHAPTER 1: QUICK START**

It is recommended that you install the software package before installing the PCI Express Mini Card (mPCle) in your computer. You can install the software<sup>1</sup> using either a stand-alone installer downloaded from the website or an optional Software Master CD.

Run the installer you downloaded (or autorun.exe on the Software Master CD) and follow the prompts to install the software for your device.

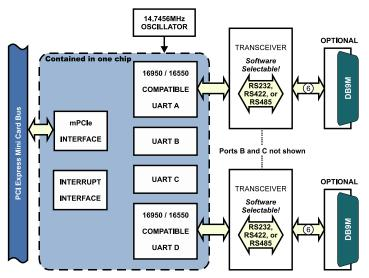
Please note: during the installation you may be prompted regarding the installation of non-WHQL-certified drivers; please carefully confirm the digitally signed source of the drivers and accept the installation.

Once the software has been installed, shut down your system and carefully install the mPCle card.

Re-start your system. Once the computer finishes booting your new serial ports should already be installed and ready for use; you can confirm this by launching Device Manager and looking under the "Ports" section. If, for any reason, the mPCle or its ports display a warning triangle, right-click and select "Update Driver".

<sup>1</sup> In Linux or OSX please refer to the instructions in those directories.

#### **CHAPTER 2: INTRODUCTION**



PCI Express Mini Card (mPCle), a low-profile small-footprint bus standard originally intended for adding peripherals to notebook computers, has become the de-facto standard for high-performance, small form-factor devices in many applications.

- 2- or 4- port multi-protocol serial interface on mPCle
- Up to 3 Mbps / 921.6kbps, 9-bit mode, CTS and RTS up to 16Mbps with factory option
- RoHS and Industrial temperature standard

The mPCIe-COM-4SM family of cards feature high performance 16C950-class UARTs. Each port is capable of communication speeds up to 921.6kbps in RS232 mode, 3Mbps in differential modes (16Mbps factory option available), and has 128-byte deep transmit and receive FIFOs which protect against data loss in multitasking operating systems, reduce CPU utilization, and improve data throughput.

The advanced integrated circuit supports a wide variety of custom baud rates, and any rates not otherwise achievable can be supported via a factory-installed custom crystal oscillator.

The RS232 ports provided by the card are 100% compatible with every other industry-standard serial COM device, supporting TX, RX, RTS, and CTS.

Communication is possible either with custom application software, with off-the-shelf applications (such as HyperTerminal), or with provided samples and utilities, including WinRISC™ ("Windows Really Incredibly Simple Communication").

Each serial port can be individually configured for any supported protocol (any combination of RS232, RS422, RS485-2Wire, and RS485-4Wire, depending on the specific model) and the configuration is stored in onboard EEPROM for future use.

The serial ports on the device are each accessed using a low-profile latching 6-pin Hirose connector. Optional breakout cable kits are available, and bring each port connection to a panel-mountable DB9-M.

# CHAPTER 3: HARDWARE

#### This manual applies to the following models:

mPCle-COM-4SM 4-port, RS-232, -422, and -485 mPCle Card mPCle-COM-4S 4-port, RS-232, -422, and -485 mPCle Card mPCle-COM-4S 2-port, RS-422, and -485 mPCle Card mPCle-COM-2S 2-port, RS-422, and -485 mPCle Card mPCle-COM232-4 4-port RS-232 PCl Express Mini Card mPCle-COM232-2 2-port RS-232 PCl Express Mini Card

These models are full-length "F1" mPCle devices ( $30 \times 50.95$  mm). All units are RoHS compliant and support Industrial temperature environments ( $-40^{\circ}$ C to  $85^{\circ}$ C operating,  $-65^{\circ}$ C to  $150^{\circ}$ C storage.)

#### INCLUDED IN YOUR PACKAGE

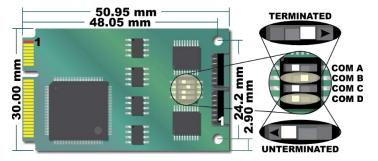
Four- or two-port mPCle-COM card Printed QuickStart Guide

#### Available accessories include:

CAB-mPCle—COM4 Four port DB-9 cable accessory kit
CAB-mPCle—COM2 Two port DB-9 cable accessory kit
ADAP9 DB-9 Screw Terminal Accessory
mPCle-HDW-KIT2 Mounting hardware for 2mm
mPCle-HDW-KIT2.5 Mounting hardware for 2.5mm

Contact the factory for information regarding additional accessories, options, and specials that may be available to best fit your specific application requirements.

#### **CHAPTER 4: CONFIGURATION SETTINGS**



# **CHAPTER 5: PC INTERFACE**

This product interfaces with a PC using a PCI Express Mini Card (mPCle) connection; a small-form-factor, high-performance, rugged peripheral interconnect technology first introduced for use in laptops and other portable computers.

mPCle's small size and powerful performance, combined with perfect software compatibility with PCI and PCIe peripheral designs, have led to its recent adoption as a go-to standard for embedded Data Acquisition and Control, and many other applications.

Although mPCIe is a broadly-adopted industry standard, the actual connection to the computer shares a specification with mSATA: both mSATA and mPCle use the same edge-connector. In fact, welldesigned PCs can automatically detect and configure their onboard connectors to work with either mPCle or mSATA devices – and, according to the standards for mPCle and mSATA they are supposed to do so! However, some PC manufacturers ship computers that only support mSATA devices. Please confirm in your PC documentation that your edge-connector is actually PCI Express Mini Card compliant before installing this, or any, mPCle card. Damage might occur if you install an mPCle device into a computer that only supports mSATA.

mPCIe defines mounting holes for securing the otherwise loose end of the card, so it is impossible for these cards to wiggle or flap themselves loose (which was a recurring problem with the older PCI Mini devices). Eliminating this concern for PCI Express Mini Cards is a major reason this standard has seen rapid adoption by the Data Acquisition and Control industry.

The mPCIe standard, like its PCI Mini Card predecessor, was designed assuming use primarily in Laptop or Notebook and similar devices, where physical dimension is often the paramount design constraint. In Data Acquisition and Control applications low-weight combined with vibration tolerance tend to be of more concern.

Mating

**Un-Mating** 

Position above

and match alignment

Engage lever


#### CHAPTER 6: I/O INTERFACE

Hirose 6-pin	232	422	485
1	GND	GND	GND
2	Tx	Rx+	Rx/Tx+
3	Rx	Tx+	
4	RTS	Rx-	Rx/Tx-
5	CTS		
6		Tx-	

This card provides one 6pin latching Hirose DF57 connector per port. The mating connector is the Hirose DF57H-6S-1.2C.

The DF57 connector is a low profile latching device. In order to operate it

correctly, please note: the front of the cable connector clicks down, into a locked position, after the rear has been mated by pushing it into the socket. To disconnect, pop the front of the cable connector upwards to disengage the latch before moving the connector away from the card.



DB-9	232	422	485		
Male Pin					
1		Tx-			
2	RX	Tx+			
3	TX	Rx+	Rx/Tx+		
4	$RTS^1$	Rx-	Rx/Tx-		
5	GND	GND	GND		
6					
7	RTS	Rx-1			
8	CTS				
9					
DSub 9-pin Male					
Note 1: pin 4 and pin 7 are connected.					

Order the CAB-mPCle-COM2 or -COM4 cable kit accessory to cable the DF57 connectors to

industry standard DB9 Male connectors. Alternately, custom hardware interfaces can be produced to fit your specific application requirement.

# **CHAPTER 7: SOFTWARE INTERFACE**

Although the UARTs provided by this card are fully 16550/16950 compatible, the advanced features are best enabled by using the provided software drivers.

The card installs ports into the OS as standard serial COM devices. Therefore, in each OS or programming environment, standard COM APIs are used to communicate. For example, in the .NET Common Language Runtime you would use the methods provided by the System.IO.Ports namespace. In Linux, the ttySn device controls port n. Other operating systems have similar, OS-specific, standard methods of communication with RS232 devices.

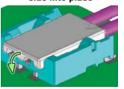
Various sample programs are provided to demonstrate application

programming of the serial ports, in a variety of popular programming languages.

WinRISC is a serial port utility provided with this card. It is very useful when working with any serial device: it provides a very simple, very easy, interface.

The latest information can always be found on the product page on the website. Here are some useful links:

Push the contact-portion side into place



Continue lifting, the reinforced lock is released



#### Links to useful downloads

Main web site http://acces.io Product web page acces.io/mPCle-COM-4SM

This manual acces.io/MANUALS/mPCIe-COM-4SM.pdf Windows Software acces.io/files/packages/mPCle-COM-4SM

Install Package Install.exe

ACCES I/O Products, Inc. MADE IN THE USA mPCle-COM-4SM Family Manual 3

Push down to

insert the cable side

Pull up to release the

simple lock

# **CHAPTER 8: SPECIFICATIONS**

#### **PC Interface**

PCI Express Mini Card Type F1 "Full Length"

#### **Communications Interface**

I/O connector Hirose DF57-6P-1.2V 6-pin

latching

I/O Mating connector Hirose DF57H-6S-1.2C

**Serial Ports** 4 (or 2)

-4SM (-2SM) RS-422, RS-485, and RS-232

-4S (-2S) RS-422 and RS-485

232-4 (232-2) RS-232 only

software selected per port serial protocol, stored in EEPROM for

later use.

**UART** Quad 16C950

FIFO 128-byte transmit & receive

**Baud Rates** 

up to 921.6k baud in RS-232 up to 3MBaud in differential modes. An advanced-prescaler allows a wide variety of unusual baud rates to be achieved, and up to 16Mbps can be achieved with a factory option.

Character 5, 6, 7, 8 bits (contact factory length for assistance with 9-bit data) Parity Even, Odd, None, Mark, Space Stop Interval 1, 1½, 2 bits Flow Control

> RS-232 RTS/CTS, Xon/Xoff, None RS-422, RS-485 Xon / Xoff, None

### **Environmental**

Temperature

Operating -40° to 85°C Storage -65° to 150°C

Humidity 5% to 95%, non-condensing Power required +3.3VDC @ 500mA (typical) **ESD Protection** ±15kV on all signal pins

(IEC 61000)

# **Physical**

Size Length 50.95mm (2.006") Width 30.00mm (1.181") Weight 6.4 grams

# **CHAPTER 9: CERTIFICATIONS**

# CE & FCC

These devices are designed to meet all applicable EM interference and emission standards. However, as they are intended for use installed on motherboards, and inside the chassis of industrial PCs. important care in the selection of PC and chassis is important to achieve compliance for the computer as a whole.

#### UL & TUV

No DC voltages above 5V, and no AC voltages of any kind, are consumed or produced during normal operation of this device. This product is therefore exempt from any related safety standards. Use it with confidence!

#### ROHS / LEAD-FREE STATEMENT

All models are produced in compliance with RoHS and various other lead-free initiatives.

#### WARNING

A SINGLE STATIC DISCHARGE CAN DAMAGE YOUR CARD AND CAUSE PREMATURE FAILURE! PLEASE FOLLOW ALL REASONABLE PRECAUTIONS TO PREVENT A STATIC DISCHARGE SUCH AS GROUNDING YOURSELF BY TOUCHING ANY GROUNDED SURFACE PRIOR TO TOUCHING THE CARD.

ALWAYS CONNECT AND DISCONNECT YOUR FIELD CABLING WITH THE COMPUTER POWER OFF. ALWAYS TURN COMPUTER POWER OFF BEFORE INSTALLING A CARD. CONNECTING AND DISCONNECTING CABLES, OR INSTALLING CARDS, INTO A SYSTEM WITH THE COMPUTER OR FIELD POWER ON MAY CAUSE DAMAGE TO THE I/O CARD AND WILL VOID ALL WARRANTIES, IMPLIED OR EXPRESSED.

#### WARRANTY

Prior to shipment, ACCES equipment is thoroughly inspected and tested to applicable specifications. However, should equipment failure occur, ACCES assures its customers that prompt service and support will be available. All equipment originally manufactured by ACCES which is found to be defective will be repaired or replaced subject to the following considerations:

#### **GENERAL**

Under this Warranty, liability of ACCES is limited to replacing, repairing or issuing credit (at ACCES discretion) for any products which are proved to be defective during the warranty period. In no case is ACCES liable for consequential or special damage arriving from use or misuse of our product. The customer is responsible for all charges caused by modifications or additions to ACCES equipment not approved in writing by ACCES or, if in ACCES opinion the equipment has been subjected to abnormal

use. "Abnormal use" for purposes of this warranty is defined as any use to which the equipment is exposed other than that use specified or intended as evidenced by purchase or sales representation. Other than the above, no other warranty, expressed or implied, shall apply to any and all such equipment furnished or sold by ACCES.

#### TERMS AND CONDITIONS

If a unit is suspected of failure, contact ACCES' Customer Service department. Be prepared to give the unit model number, serial number, and a description of the failure symptom(s). We may suggest some simple tests to confirm the failure. We will assign a Return Material Authorization (RMA) number which must appear on the outer label of the return package. All units/components should be properly packed for handling and returned with freight prepaid to the ACCES designated Service Center, and will be returned to the customer's/user's site freight prepaid and invoiced.

#### COVERAGE

FIRST THREE YEARS: Returned unit/part will be repaired and/or replaced at ACCES option with no charge for labor or parts not excluded by warranty. Warranty commences with equipment shipment.

FOLLOWING YEARS: Throughout your equipment's lifetime, ACCES stands ready to provide on-site or in-plant service at reasonable rates similar to those of other manufacturers in the industry.

# **EQUIPMENT NOT MANUFACTURED BY ACCES**

Equipment provided but not manufactured by ACCES is warranted and will be repaired according to the terms and conditions of the respective equipment manufacturer's warranty.

#### DISCLAIMER

The information in this document is provided for reference only. ACCES does not assume any liability arising out of the application or use of the information or products described herein. This document may contain or reference information and products protected by copyrights or patents and does not convey any license under the patent rights of ACCES, nor the rights of others.

# PCI EXPRESS MINI CARD STANDARD NOTICE AND EXCEPTION

The mPCI-COM-4SM family of devices are fully compliant with PCI Express Mini Card v1.2.